

# Hinchinbrook

**ELECTORATE** 



#### LOCATION OF SCHOOLS<sup>1</sup>

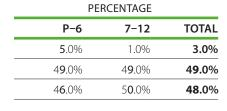
Shows how many students attend schools located in this Queensland electorate.

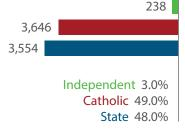
	NUMBER		
SECTOR	P-6	7-12	TOTAL
INDEPENDENT	231	7	238
CATHOLIC	2,394	1,252	3,646
STATE	2,266	1,288	3,554
TOTAL	4,891	2,547	7,438

Independent schools and campuses in this electorate

**Hinchinbrook Christian School**: Combined Primary & Secondary **Hinchinbrook Christian School (Distance)**: Combined Primary & Secondary

Mungalla Silver Lining School: Secondary Townsville Grammar School: Primary





Total Students, by Sector, Attending Schools Located in this Electorate



### STUDENT PARTICIPATION RATES<sup>2</sup>

Shows how many students living in this Queensland electorate attend schools either located in this electorate, or in another electorate.

ENROLMENTS:	LMENTS: PRIMARY STUDENTS	
SECTOR	NO.	%
INDEPENDENT	351	7.0%
CATHOLIC	1,991	40.0%
STATE	2,604	53.0%
TOTAL	4,946	

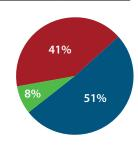
SECONDARY STU	SECONDARY STUDENTS		
NO.	%		
297	9.0%		
1,432	42.0%		
1,673	49.0%		
3,402			

ALL STODEN	113
NO.	%
648	8.0%
3,423	41.0%
4,277	51.0%
8,348	

ALL STUDENTS

Total Students, by Sector, Living in this Electorate

> Independent 648 Catholic 3,423 State 4,277



2 Participation rates based on 2021 Census of Population and Housing.

1 Full-time enrolments based

on 2023 Non-Government

Schools Census (State) February Collection.

**DATA SOURCE** 

3 AEC Group. (2024). Economic Significance of Independent Schools to the Queensland Economy, 2024 Update.
Modelling based on school data and ABS and other agency financial year data to produce an indicative annual profile of contributions to the Queensland economy and Gross State Product (GSP) for

NOTE: Some figures have been rounded and percentages may not add up to 100.

## ECONOMIC CONTRIBUTION3

## INDEPENDENT SCHOOLS contribute:

- \$11m in direct and indirect economic activity
- \$7m in wages and salaries
- 58 full-time jobs

## INDEPENDENT SCHOOLS provide savings to taxpayers and governments of:

- \$2.1m in recurrent savings
- \$1.4m in capital savings from parent contributions.

#### **LOCAL MEMBER**

Mr Nick Dametto MP Katter's Australian Party